

Terms and Conditions

LEGAL NOTICE

The Publisher has strived to be as accurate and complete as possible in the creation of this report, notwithstanding the fact that he does not warrant or represent at any time that the contents within are accurate due to the rapidly changing nature of the Internet.

While all attempts have been made to verify information provided in this publication, the Publisher assumes no responsibility for errors, omissions, or contrary interpretation of the subject matter herein. Any perceived slights of specific persons, peoples, or organizations are unintentional.

In practical advice books, like anything else in life, there are no guarantees of income made. Readers are cautioned to reply on their own judgment about their individual circumstances to act accordingly.

This book is not intended for use as a source of legal, business, accounting or financial advice. All readers are advised to seek services of competent professionals in legal, business, accounting and finance fields.

You are encouraged to print this book for easy reading.

Table Of Contents

Foreword

Chapter 1: Effective Study Skills

Chapter 2: Exam Survival Tips

Chapter 3: The Process of Study

Chapter 4: Why Studying is Important

> Chapter 5: Success by Test

Wrapping Up

Everyone Loves To Be Inspired... Today You Will Be That Source! Discover The 'Gene' That Inspires!



Discover Powerful Life Changing Elements Like The Internet Marketing Series, Home Business Series, Millionaire Mindset Series, Social Domination Series, Inner Peace Series, Health And Prosperity Series And Many More!





Click Here To Inspire And Be Successful Today!

"BONUS! Please Follow The Instructions Below To Get Your Free Membership Pass Worth \$97"



This Special Bonus Is Only Available Through This Link!





Click Here To Monetize

Immediately!

Foreword

Everybody has got a different "learning style". Consequently, everybody has a different "studying style". But the way that you're studying right now might not be the best for you. How would you know?

Simple: If your grades are not what you would like them to be, then you probably have to modify how you study! I am going to give you a few suggestions on how to study effectively. They worked for me when I was in high school, college, and grad school. Given that everybody's learning style is different, a few of my suggestions may not work for you, at least not without some individual adjustments.

All the same, I recommend you to try them. Many successful scholars use them (or some slight version of it). Throughout this book I'm going to let you in on why studying is important, tips on how to study, exam survival tips, and scoring big on homework and tests!

Examination Survivals


Effective tips on how to study and score big in an exam!

Chapter 1:

Effective Study Skills

Synopsis

Effective study skills have to be applied in order for you to improve. It is not enough to simply entertain the thought of studying; you have to actually do it.



The Skills

Effective study skills have to be applied in order for you to improve. It is not enough to simply entertain the thought of studying; you have to actually do it. This is the central idea of this book. All that follows depends on this single concept. There's a saying that goes like this: "Practice does not make perfect; perfect practice makes perfect." If you would like to be a success, take this saying to heart.

There is value in a schedule.

Prior to you even thinking about the process of studying, you must create a schedule. If you do not have an agenda or plan for studying, then you wont not have any way of allocating your valuable time when the unexpected arises. An effective, well thought out schedule can be a lifesaver. It is up to you to learn how to produce a schedule that meets your demands, revise it if necessary and most important, and abide by it.

A schedule saves time.

All schedules should be made with the theme that they can be revised. An effective agenda keeps you from drifting off course. An effective schedule, if properly handled, assigns time where time is required, but you have got to want to do it!

Making each hour count.

A schedule should take into account each class, laboratory, lecture, social event, and other work in which you engage. You have to center on the other "free time" available and how you'll use it.

Create a weekly schedule and block off the 24 hour day in one hour increments. Indicate times for classes, labs, lectures, social, and work time. Also block off a point for sleeping every day. With what is remaining, plan time for study or recreation. This gives you a rough guideline of the time available. Naturally, you will be able to revise your agenda as things come up.

When is the right time to study?

The problem of when to study is vital. A great guideline is that studying should be carried out only when you're rested, alert, and have planned for it. Last minute studying just before a class is normally a waste of time.

Chapter 2:

Exam Survival Tips

Synopsis

If you lay out exactly what you need to do, what you need to have, what you've learned and what you need to study, and what your worries may be you'll be one step closer to being extremely prepared for your exam. Here is an example.



An Exam Layout – Things to Ask Yourself

1. Objectives

- Intent of exams
- Benefits on an exams
- Pitfalls
- Approaching revision
- Other preparation
- Strategies and techniques during exam
- Managing stress
- Control over exam experience

2. Intent of exams

- Check your knowledge of class content
- Be sure that work handed in is completely your own.

3. Benefits on an exams

- Don't give long or detailed answers, stay brief and concise
- Less in-depth research required
- Less detailed references
- Testers more sympathetic to:
 - o Scrawled handwriting
 - o small grammatical errors
 - o Spelling
 - o Forgotten details

4. Pitfalls

- Leaving studying till last minute
- Reading through notes again and again
- Writing notes out again and again
- Writing out essays and learning them by heart
- Procrastinating studying
- Lack of motivation
- Beginning to panic
- Getting bored easily
- Too many additional responsibilities
- Stopping studying before the process is done.

5. Approaching studying

- Have a studying mind-set for the entire semester or year
- Use time carefully
- Keep a positive mentality
- Work with other people
- Inquire about help

6. Approaching studying

- Use memory triggers
- Study by ear
- Stay healthy
- Use past test paper/ sample papers

7. Other preparation

- Find out basic data
- Get the 'exam instructions'
- Plan out your time beforehand
- Practice

8. Techniques during exams

- First things
- Picking out exam questions
- What if I go blank?

9. Common Pitfalls in Exam

- Doing goofy things
- Answering too few questions/ poor use of time
- Tell all that you understand about a subject
- Deserting structure and the usual essay-writing methods

10. Managing stress

• "My main worries about the exam are..." and then write them down

11. Have control over exam experience

• Do not blow the exam out of proportion

Chapter 3:

The Process of Study

Synopsis

Time is the most valuable resource a student has. It's also one of the most wasted of resources. The agenda you create should direct you in how to allocate the available time in the richest manner.



The Process

Time is the most valuable resource a student has. It's also one of the most wasted of resources. The agenda you create should direct you in how to allocate the available time in the richest manner. Adhering to your schedule can be hard. Do not waste away valuable time. Putting off study is the easiest thing in the world. It is up to you to abide by the schedule you developed. A great deal of your success in high school or college depends upon this simple truth.

You are able to study anywhere. Obviously, some places are better than others. Libraries, study lounges or private rooms are best. Above all, the place you pick to study shouldn't be distracting. Distractions can expand, and the first thing you know, you are out of time and out of luck. Make deciding a good physical environment a part of your study habits.


Everyone has thinking skills, but few use them efficiently. Effective thinking skills can't be studied, but has to be built up over a period of time. Great minds see possibilities where other people see only dead-ends. If you are not a great thinker, start now by acquiring habits that make you ask yourself questions as you read. Talk to other students who you feel are great thinkers. Ask them what it is they do when they think critically or creatively. Frequently, you are able to collect useful insights to help you become a better thinker.

Chapter 4:

Studying Is Important But So Is Having Fun

Synopsis

Studying is important, but so is having fun. There are more productive things to do at the end of classes than visiting, daydreaming, or just plain goofing off. Use that time to study for that big test.



Studying is Important

Studying is important, but so is having fun. There are more productive things to do at the end of classes than visiting, daydreaming, or just plain goofing off. Use that time to study for that big test.

If you use your time wisely, you'll have all the time in the world to have fun outside of class. Just because there is a day without any classes just before exams does not mean that you have to study. I have never seen anybody study for much more than an hour straight, not to mention an entire day.

Concentrate only on the exams you will take on your first day. That narrows things down to one or two tests – something much more manageable that leaves you with plenty of time to do something more amusing. By limiting yourself on reading day, you are able to keep yourself relatively stress-free and still have time for all kinds of other stuff.

Look on the bright side exam days = short days = lots of play time. You can not have more than two exams in one day - the latest they end is 9 p.m.

That's a great deal of time to hang out and do something you want to do. Studies have shown that insanity can be caused by too much time looking at old notes. Use half the hours you spend sleeping, playing video games, IMing folks about how much your final exam is going to suck, and use it to study. This way you're getting your studying in and still having fun. You're balanced.

Do not over-study

The more you study, the more distressed you will be when you actually take the exam. Think of it this way, you've been going over this stuff for awhile now, you have to understand some of it already. If you are going to sit down and study, make a list of what is going to be on the exam. Then, go ahead and skip everything that you already know.

There is no reason to go over something you already know. Now, the stuff your memory is a bit fuzzy on or never really got in the first place is another story. You may want to take a look at that. The less you cram, the better the likelihood is you will remember it come time to take the exam, which is all you are really trying to achieve.


Take study breaks

You can not sit and study for hours on end, it is not possible, and probably not healthy either. Instead, quit over preparing for exams. Every now and then, do something, if only just to break up the monotony.

Even if you are studying with friends, stop every on occasion for something else. You do not have to do much, just something else. You could eat, go get drinks, go check your mail, play cards — just something that's totally unrelated to what it is you are studying.

Also, at some point you are going to be taking a major test. You're not going to want to come right back and study for another one. If you prefer to get

through exams with as little stress and the best results possible, then you should acquire techniques that give you the best grades for the least amount of work. That way, you are able to enjoy your the rest of your day.



Chapter 5:

Success By Test

Synopsis

Answering easy questions first is the most effective technique. If you stumble over hard questions for too long a time, you may not be able to complete the exam. Objective examination questions usually contain one or more key words.



Success

Answering easy questions first is the most effective technique. If you stumble over hard questions for too long a time, you may not be able to complete the exam. Objective examination questions usually contain one or more key words.

A key word or groups of words are those on which the truth or falsity of a statement hinges. Learn to pick out the key words in the statement that define the meaning. If a statement has two clauses, one of which is false, the whole statement is false. Commonly, two-statement true-false questions are either both true or both false. Multiple choice questions are basically true-false questions arranged in groups.

Generally, only one alternative is correct. Your job is to pick the alternative that's more true than the others. Read multiple-choice questions the same way as for true-false. Eliminate obvious false choices. The techniques used to answer true-false and multiple choice questions apply to matching questions as well.

Always scan the entire list of alternatives before matching any. As in the other types of questions, try to identify key words in each list and test them. Completion questions call for you to provide a word or phrase. When you run into completion questions, select your words carefully. If you do not know the answer, give it your best guess, as frequently such responses get at least partial credit.

Planning your time in answering essay questions is more significant than in objective type tests. The common rule isn't to get carried away on one or two questions to the extent that you can't answer those other questions in the time allotted.

Read through the entire examination first. Get a feel for the questions you're expected to answer. If the exam permits you to choose from a number of questions, make sure to number your answers precisely to match the questions.


When you follow directions for an essay exam, pay attention to the key words the teacher has included. Such words as "list," "describe," "compare and contrast," and "outline" have special meaning.

Do not "write around" the question but answer it directly. If a question asks you to list something, do not write a narrative about it. Answering essay questions directly is always the most effective policy.

After running down the list of questions to be answered, choose the ones you know most about. A beneficial idea is to develop an outline of your answers. The outline will help you recall crucial ideas and facts to be included in your answer.

Good handwriting is an absolute necessity. If your cursive writing is really difficult to read, try printing instead. Most teachers appreciate clear handwriting. Grammar, punctuation, and spelling also matter. Well-written grammatically correct responses almost always receive higher grades than


poorly written grammatically incorrect answers, even though the answers themselves are the same?



Wrapping Up

The study skills given here hinge on one thing, and that's your willingness to want to improve and do well in school. If you genuinely do not want to make the effort and sacrifice, no amount of suggestions, tips, or outlines will be able assist much.

You're the one who's responsible for your education, and effective study skills can help you. So utilize these techniques and always work smart, not hard!



Recommended Resources

Khai's No.1 Training And Coaching Program

The next best thing to one on one personal coaching – works for Internet marketers at any level.

Inspiration DNA Flagship Product

The 'Source' For Everything Inspirational. Be The Gene That Empowers Others In Your Life Today!

Inner Circle Backdoor Access

Secret Backdoor Access To My Inner Circle Club. Be The First To Get Exclusive Content That Nobody In The World Has.

No Limits Publishing House

What if you could do anything you want with this package and copy and paste everything to make 10-15 times the profits with only 10 minutes of work?

Audio Hypnotherapy

Be the first to tap into this super hot niche and milk the market dry through selling high quality audio hypnotherapy!

Directors Video

Be the next 'James Cameron' and market videos that will make you thousands of dollars with little effort!

Inspiration DNA: Affirmations

Affirm yourself to wealth and market this super hot product to millions of people all over the world – everything is meticulously done to facilitate your sales!

"BONUS! Please Follow The Instructions Below To Get Your Free Membership Pass Worth \$97"



This Special Bonus Is Only Available Through This Link!





Click Here To Monetize

Immediately!

Everyone Loves To Be Inspired... Today You Will Be That Source! Discover The 'Gene' That Inspires!



Discover Powerful Life Changing Elements Like The Internet Marketing Series, Home Business Series, Millionaire Mindset Series, Social Domination Series, Inner Peace Series, Health And Prosperity Series And Many More!





Click Here To Inspire And Be Successful Today!